

• Register

• Complete a v-safe health check-in

Get vaccinated. Get your smartphone. Get started with v-safe.

Use your smartphone to tell CDC about any side effects after getting the COVID-19 vaccine. You'll also get reminders if you need a second vaccine dose.

Other v-safe Resources

- Troubleshooting
- Frequently Asked Questions about v-safe

V-safe is a smartphone-based tool that uses text messaging and web surveys to provide personalized health check-ins after you receive a COVID-19 vaccination. Through **v-safe**, you can quickly tell CDC if you have any side effects after getting the COVID-19 vaccine. Depending on your answers, someone from CDC may call to check on you and get more information. And **v-safe** will remind you to get your second COVID-19 vaccine dose if you need one.

Your participation in CDC's v-safe makes a difference — it helps keep COVID-19 vaccines safe.

When you get a COVID-19 vaccine, your healthcare provider will give you a **v**-**safe** information sheet. This sheet provides instructions on how to register and use **v**-**safe**.



How to register and use v-safe

You will need your smartphone and information about the COVID-19 vaccine you received. This information can be found on the vaccination record card you received during your vaccination; if you cannot find your card, please contact your healthcare provider.

Register





1. Go to the **v-safe** website (link provided on the **v-safe** information sheet your healthcare provider gave you during your COVID-19 vaccination). Read the onscreen instructions and click **Get Started**.

2. Enter your name, mobile number, and other requested information. Click **Register**.



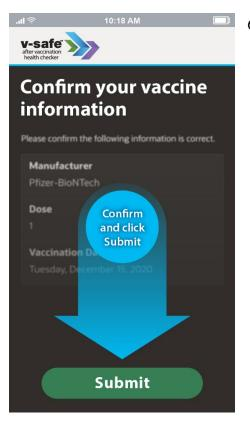
You will receive a text message with a verification code on your smartphone. Enter the code in v-safe and click Verify.

4. At the top of the screen, click Enter vaccine information.





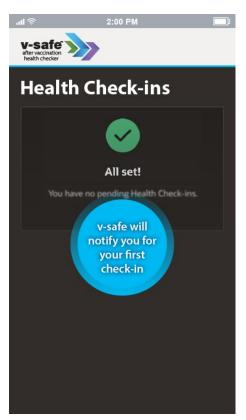
5. Select which COVID-19 vaccine you received (found on your vaccination record card; if you cannot find your card, please contact your healthcare provider) and enter the date you were vaccinated. Click **Next**.



6. Review your vaccine information. If correct, click **Submit**. If not, click **Go Back.**

7. Congrats! You're all set! If you complete your registration before 2 p.m. local time, **v-safe** will start your initial health check-in around 2 p.m. that day. If you register after 2 p.m., **v-safe** will start your initial health check-in immediately after you register — just follow the instructions.

Registration before 2 p.m. local time



:Registration after 2 p.m. local time:



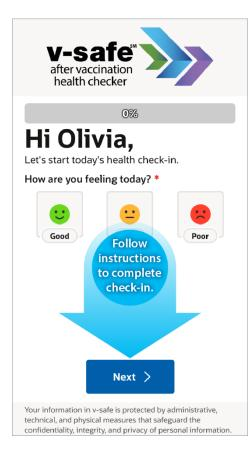


What happens next?

You will receive a reminder text message from **v-safe** around 2 p.m. local time for the next check-in. Just click the link in the text message to start the check-in.

Complete a v-safe health check-in





1. When you receive a **v-safe** check-in text message on your smartphone, click the link when ready.

2. Follow the instructions to complete the check-in.



Need help with v-safe? Call 800-CDC-INFO (800-232-4636) TTY 888-232-6348 Open 24 hours, 7 days a week More Information

- Ensuring the Safety of COVID-19 Vaccines
- Information about COVID-19 Vaccines
- Frequently Asked Questions about COVID-19 Vaccination