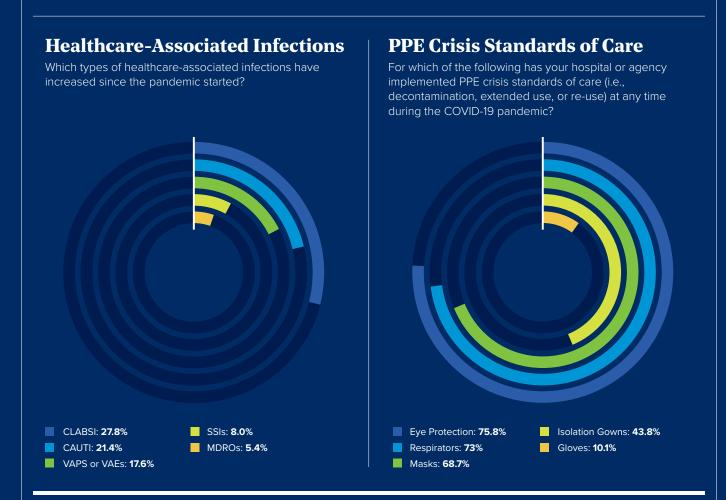
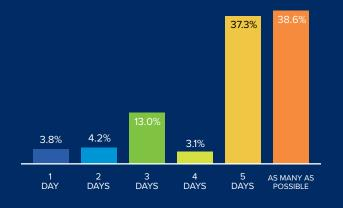
About the Survey: APIC conducted an online survey of its 11,922 U.S.-based infection preventionist members October 22–November 5, 2020. Results shown are based on responses from 1,083 infection preventionists located throughout the United States.



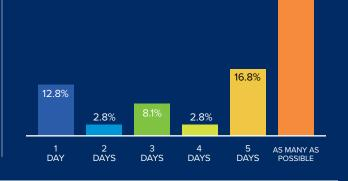
Re-using Respirators

How many re-uses are you allowing your staff before getting a new respirator (assuming the respirator maintains its integrity)?



Re-using Masks

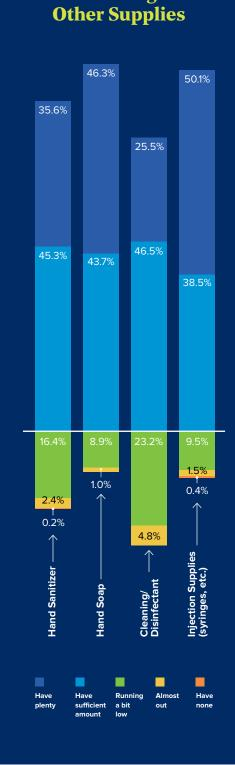
How many re-uses are you allowing your staff before getting a new mask (assuming the mask maintains its integrity)?



Current Supply Levels

Please indicate your current supply of the following supplies.

For Personal Protective Equipment 25.6% 26.3% 23.1% 38.7% 27.4% 12.6% 61.2% 24% 60.2% 59.2% 46.3% 1.8% 1.5% 29.6% 2.5% 3.5% 2% 0.6% 3.7% 3.6% 3.2% 5.3% 1.8% Isolation Gowns Face Shields Respirators Goggles Cloth Gowns Gloves Masks Have sufficient Have plenty Running a bit Almost out Have none amount (crisis low (more has standards of care place; PPE are arrives)



For Cleaning and

